Product Data Sheet March 2018 00813-0100-4029, Rev FA

Rosemount[™] 2110 Level Switch

Vibrating Fork





- Virtually unaffected by turbulence, foam, vibration, coating, or changing liquid properties
- Built in diagnostics continuously monitors instrument health and Heartbeat LED provides visual indication
- Magnetic test point makes testing of the Rosemount 2110 and system easy
- Minimal installation and maintenance, and no calibration required, keeps costs down

- DIBt / WHG overfill protection certification keeps peace of mind
- Compact size makes the Rosemount 2110 suitable for use in small vessels and tanks or for in-pipe mounting
- Hygienically certified to 3-A[®] and EHEDG, and complies with FDA and ASME-BPE



Overview of the Rosemount 2110 Level Switch



Threaded process connection

Tri Clamp process connection



Compact and lightweight

Measurement principle

The Rosemount 2110 is designed using the principle of a tuning fork. A piezo-electric crystal oscillates the forks at their natural frequency. Changes to this frequency are continuously monitored. The frequency of the vibrating fork sensor changes depending on the medium in which it is immersed. The denser the liquid, the lower the frequency.

When used as a **low level alarm**, the liquid in the tank or pipe drains down past the fork, causing a change of natural frequency that is detected by the electronics and switches the output state.

When the Rosemount 2110 is used as a **high level alarm**, the liquid rises in the tank or pipe, making contact with the fork which then causes the output state to switch.

Key features and benefits

- Stainless steel housing and plug/socket connection for fast- fit, high-volume users
- Compact and lightweight design for side or top mounting
- The industry standard DIN 43650 plug/socket is used for a fast connection. The polarity insensitivity and short circuit protection make electrical hook-up safe and easy
- The Rosemount 2110 is designed for operation in temperatures from -40 to 302 °F (-40 to 150 °C)
- Rapid wet-to-dry time for highly responsive switching
- 'Fast Drip' fork design gives quicker response time, especially with viscous liquids
- The 'heartbeat' LED gives an instant visual indication that the unit is operational
- Fork shape is optimized for polishing to meet hygienic requirements. Mechanical-polishing and electro-polishing options
- No moving parts or crevices for virtually no maintenance
- Magnetic test point makes functional test easy

Contents

Overview of the Rosemount 2110 Level Switch p	age 2
Ordering Informationp	age 4
Spare Parts and Accessoriesp	age 5

Specifications page 6	
Product Certifications page 8	
Dimensional Drawings page 9	

Fit and forget

- Once installed, the Rosemount 2110 is ready to go.
 It needs no calibration and requires minimum installation
- Functional testing of the instrument and system is easy with a magnetic test point
- You can install, and forget it

Superior performance

- Functionality is virtually unaffected by turbulence, foam, vibration, coating, or liquid properties
- The 'Fast Drip' design allows the liquid to be quickly drawn away from the fork tip, making the Rosemount 2110 quicker and more responsive in high density or viscous liquid applications

Applications

- Overfill protection
- High and low level alarms
- Leak detection
- Run dry or pump protection
- Pump control or limit detection
- Hygienic applications





High and low level alarm



Leak detection



Ordering Information

Specification and selection of product materials, options, or components must be made by the purchaser of the equipment. See page 6 for more information on Material Selection.

Table 1. Rosemount 2110 Ordering Information

The starred options (\star) represent the most common options and should be selected for best delivery. Any non-starred offerings are subject to additional delivery lead time.

Model	Product description	
2110	Compact Vibrating Fork Liquid Level Switch	
Electro	nic type	
0	Direct load switching with plug connection (2 wire) 21 to 264 Vac 50/60Hz, 21 to 264 Vdc	*
1	PNP/PLC low voltage switching with plug connection 18 to 60 Vdc	*
Process	connection size / type	
0A	³ /4-in. BSPT (R) thread	*
1A	1-in. BSPT (R) thread	*
0D	³ /4-in. NPT thread	
2R	2-in. (51 mm) Tri Clamp	
1B	1-in. BSPP (G) thread	
1L	1-in. BSPP (G) semi-extended 4.6 in. (116 mm)	
Surface	finish Available Connection	5
1	Standard surface finish All	*
2 ⁽¹⁾	Hand polished (Ra < 0.4 µm) Tri Clamp only	
3	Ra < 0.76 µm, hygienically approved Tri Clamp only	
4	Electro-polished to \leq 0.76 μ m, hygienically approved Tri Clamp only	
7	Mechanically-polished to Ra < 0.1 μ m, hygienically approved Tri Clamp only	
8	Electro-polished to Ra < 0.38 μm, hygienically approved Tri Clamp only	
Produc	t certificates ⁽²⁾	
NA	No hazardous locations certifications (safe area use only)	*
Typical	Model Number: 2110 0 2R 1 NA	

Options (include with the selected model number)

Calibra	Calibration data certificate	
Q4	Certificate of functional test	*
Wette	Wetted surface finish certification ⁽³⁾	
Q16	Surface finish certification	*
3-A ce	3-A certification ⁽³⁾	
QA	Certificate of compliance to 3-A	*
EHEDO	EHEDG certification ⁽³⁾	
QE	Certificate of compliance to EHEDG	*

Table 1. Rosemount 2110 Ordering Information

The starred options (\star) represent the most common options and should be selected for best delivery. Any non-starred offerings are subject to additional delivery lead time.

ASME B	ASME BPE certification ⁽³⁾	
QB	Declaration of conformity to ASME BPE	*
FDA ce	FDA certification ⁽³⁾	
QH	Declaration of conformity to FDA	*
Tag pla	Tag plate	
ST	Tag plate SST engraved plate (maximum 16 digits), wire-on	*
WT	Tag plate laminated paper (maximum 40 digits)	*
Overfil	Overfill	
U1	WHG/DIBt overfill protection	*
Examp	Example of options included with the model number: 2110 0 2R 1 NA Q4 ST U1	

1. Hand-polished for hygienic connections to better than 0.4 μm Ra such that there are no pits, folds, crevices or cracks discernible to the naked eye (i.e. no features larger than 75 micrometers based on resolving 1/60 degree at a distance of 250 mm).

2. Includes the Technical Regulation Customs Union (EAC) ordinary location mark.

3. Available only for a Rosemount 2110 with a Tri Clamp fitting and Surface Finish code 3, 4, 7, or 8.

Spare Parts and Accessories

Specification and selection of product materials, options, or components must be made by the purchaser of the equipment. See page 6 for more information on Material Selection.

Table 2. Spare Parts and Accessories

The starred options (\star) represent the most common options and should be selected for best delivery. Any non-starred offerings are subject to additional delivery lead time.

Part number	Description	
02100-1000-0001	Seal for 1-in. BSPP (G1A). Material: Non-asbestos BS7531 grade X carbon fiber with rubber binder	*
02100-1010-0001	Adaptor boss 1-in. BSPP to 1 ¹ /2-in. (38mm) Tri Clamp. Material: 316 SST fitting. FPM/FKM O-ring	*
02100-1020-0001 ⁽¹⁾	2-in. (51 mm) Tri Clamp kit (vessel fitting, clamp ring, and seal). Material: 316 SST, NBR Nitrile	*
02100-1030-0001	Telescopic test magnet	*

1. This is not approved to be used with a 3-A or EHEDG approved products and is not assessed for use with FDA or ASME-BPE compliant products.

Specifications

General

Product

Rosemount 2110 Compact Level Switch

Measuring principle

Vibrating fork

Applications

Most liquids including coating liquids, aerated liquids, and slurries

Mechanical

Mounting connections

³/4-in. BSPT (R) or NPT, 1-in. BSPT (R) or BSPP (G) thread, or Hygienic 2-in. (51 mm) Tri Clamp fitting

Materials selection

Emerson provides a variety of Rosemount product with various product options and configurations including materials of construction that can be expected to perform well in a wide range of applications. The Rosemount product information presented is intended as a guide for the purchaser to make an appropriate selection for the application. It is the purchaser's sole responsibility to make a careful analysis of all process parameters (such as all chemical components, temperature, pressure, flow rate, abrasives, contaminants, etc.), when specifying product, materials, options and components for the particular application. Emerson is not in a position to evaluate or guarantee the compatibility of the process fluid or other process parameters with the product, options, configuration or materials of construction selected.

Process connection materials

316L stainless steel (1.4404)

Gasket material for 1 in. BSPP (G1) is Non-asbestos BS7531 Grade X carbon fiber with rubber binder.

Transmissible Spongiform Encephalopathy (TSE) declaration

Emerson[™] certifies no process wetted components used in this product contain substances of animal origin. Materials used in the production or processing of wetted components for this product meet the requirements stated in EMA/410/01 Rev. 3 and ISO 22442-1:2015. Wetted components in this product are considered free of TSE. This declaration is applicable to the 2-in. (51 mm) Tri Clamp connection option when ordered with Surface Finish option codes 3, 4, 7 and 8.

Housing / enclosure materials

Body: 304 SST with polyester label

LED window: Flame retardant Polyamide (Pa12) UL94 V2

Plug: Polyamide glass reinforced

Plug seals: Nitrile butadiene rubber

Ingress protection rating

IP66/67 to EN60529

Performance

Hysteresis (water)

±0.039-in. (± 1 mm) nominal

Switching point (water)

0.5 in. (13 mm) from fork tip if mounted vertically

0.5 in. (13 mm) from the fork edge if mounted horizontally

The switch point varies with different liquid densities.

Functional

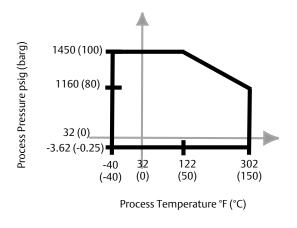
Maximum operating pressure

The final rating depends on the process connection.

Threaded connection: see Figure 1

Hygienic connection: 435 psig (30 barg)

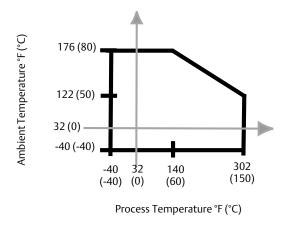
Figure 1. Process Pressure



Minimum and maximum operating temperatures

See Figure 2 for the maximum and minimum operating temperatures.

Figure 2. Temperature



Liquid density requirement

Minimum 37.5 lb/ft³ (600 kg/m³)

Liquid Viscosity Range

0.2 to 10000 cP (centiPoise)

Solids content and coating

Maximum recommended diameter of solid particles in the liquid is 0.2 in. (5 mm). For coating product, avoid 'bridging' of forks.

Switching delay

1 second delay for dry-to-wet or wet-to-dry switching

CIP (Clean In Place) cleaning

Withstands steam cleaning routines up to 302 °F (150 °C)

Electrical

Switching mode

User selectable (Dry=on or Wet=on) by selecting plug wiring

Protection

Polarity insensitive – Direct Load electronics only, over-current protection, short-circuit protection, load-missing protection, and surge protection (to IEC61326)

Magnetic test point

A magnetic test point is located on the side of the housing, allowing a functional test of the Rosemount 2110 and a system connected to it. By holding a magnet to the target, the output changes state for as long as the magnet is held there.

Cable connection

Via 4-way plug provided (DIN43650) Maximum conductor size is 15AWG 4-position orientation (90° / 180° / 270° / 360°)

Terminal connection (wire diameter)

Maximum 0.06 in.² (1.5 mm²)

Cable gland

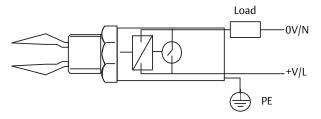
PG9 provided. Cable diameter 0.24 to 0.31 in. (6 to 8 mm)

Grounding

Always ground the Rosemount 2110 either through the terminals or using the external ground connection provided.

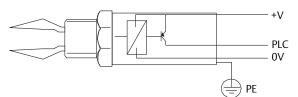
Electronics options

Figure 3. Direct Load Switching (Electronics Code 0)



Direct load switching (electronics code 0)		
Operating voltage	21 to 264 Vac (50 to 60 Hz)/dc	
Maximum switched load	500 mA	
Maximum peak load	5 A for 40 ms maximum	
Minimum switched load	20 mA continuous	
Voltage drop	6.5 V @ 24 Vdc / 5 V @ 240 Vac	
Current draw (load off)	< 3.0 mA continuous	

Figure 4. PNP Switching (Electronics Code 1)



PNP switching (electronics code 1)		
Operating voltage	18 to 60 Vdc	
Maximum switched load	500 mA	
Maximum peak load	5 A for 40 ms maximum	
Voltage drop	<3V	
Supply current	3 mA nominal	
Output current (load off)	< 0.5 mA	

Product Certifications

European Union directive information

A copy of the EU Declaration of Conformity can be found at the end of the Rosemount 2110 <u>Quick Start Guide</u>. The most recent revision of the EU Declaration of Conformity can be found at <u>Emerson.com/Rosemount</u>.

Overfill protection

If required, select Product Certificates code U1 for DIBt/WHG overfill protection. The approval number is Z-65.11-236.

Hygienic certifications and compliances (surface finish codes 3, 4, 7, and 8)

3-A Authorization (3496)

EHEDG Certificate: (102016)

ASME-BPE and FDA compliant.

Canadian Registration Number (CRN)

The CRN is 0F04227.2C for model numbers with a NPT threaded process connection selected.

Technical Regulation Customs Union (EAC), ordinary locations mark

TRCU 004/2011

Certificate: TR RU C-GB.AB72.B.01974

EN61010-1 Pollution degree 2, Category II (264V maximum), Pollution degree 2, Category III (150 V maximum)

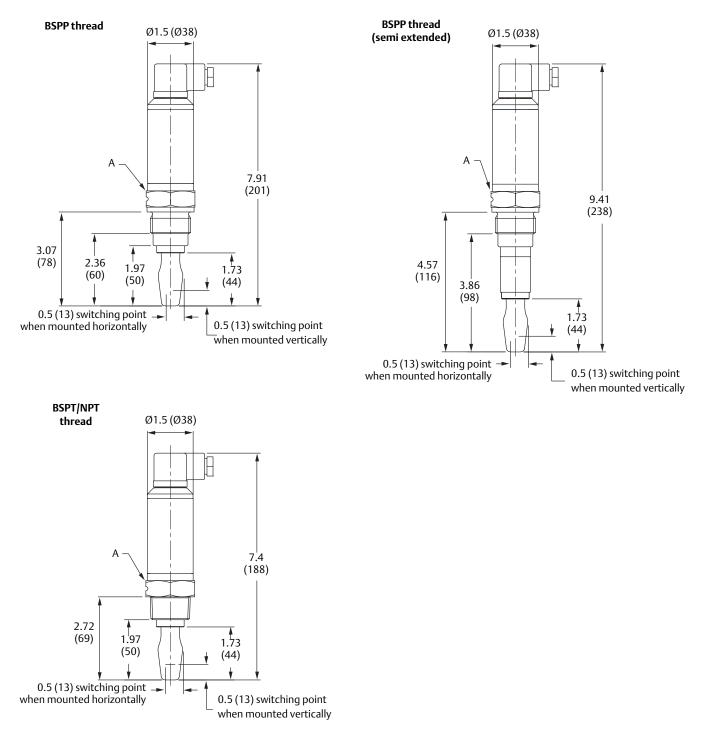
TRCU 020/2011

Certificate: TCRU C-GB.AB72.B.00916

EN61326

Dimensional Drawings

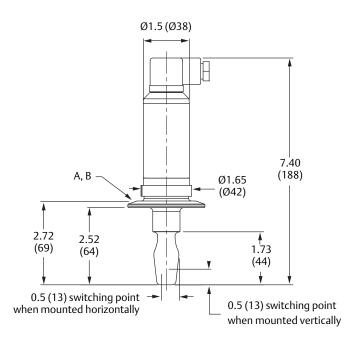
Figure 5. Threaded Process Connections



A. 1.61 (41) A/F hexagon with fork orientation groove

Dimensions are in inches (mm).

Figure 6. Tri Clamp Process Connection



A. 2-in. (51 cm) Tri Clamp, hygienically certified (surface finish codes 3, 4, 7, and 8) B. 2-in. (51 cm) Tri Clamp, not hygienically certified (surface finish codes 1 and 2) C. 1.61 (41) A/F hexagon with fork orientation groove

Dimensions are in inches (mm).

Global Headquarters

Emerson Automation Solutions

6021 Innovation Blvd. Shakopee, MN 55379, USA 1 800 999 9307 or +1 952 906 8888 +1 952 949 7001 RFQ.RMD-RCC@Emerson.com

North America Regional Office

Emerson Automation Solutions 8200 Market Blvd. Chanhassen, MN 55317, USA 1 800 999 9307 or +1 952 906 8888 +1 952 949 7001 KMT-NA.RCCRFQ@Emerson.com

Latin America Regional Office

Emerson Automation Solutions

1300 Concord Terrace, Suite 400 Sunrise, FL, 33323, USA 1 954 846 5030 +1 954 846 5121

RFQ.RMD-RCC@Emerson.com

Europe Regional Office

Emerson Automation Solutions Neuhofstrasse 19a P.O. Box 1046 CH 6340 Baar Switzerland (1) +41 (0) 41 768 6111 (2) +41 (0) 41 768 6300

RFQ.RMD-RCC@Emerson.com

Asia Pacific Regional Office

Emerson Automation Solutions

1 Pandan Crescent
 Singapore 128461
 +65 6777 8211
 +65 6777 0947
 Enquiries@AP.Emerson.com

Middle East and Africa Regional Office

Emerson Automation Solutions

Emerson FZE P.O. Box 17033 Jebel Ali Free Zone - South 2 Dubai, United Arab Emirates

- +971 4 8118100
- 😂 +971 4 8865465
- RFQ.RMTMEA@Emerson.com

- Linkedin.com/company/Emerson-Automation-Solutions
- Twitter.com/Rosemount_News

Facebook.com/Rosemount



Youtube.com/user/RosemountMeasurement



Google.com/+RosemountMeasurement

Standard Terms and Conditions of Sale are available upon request. The Emerson logo is a trademark and service mark of Emerson Electric Co.

Rosemount is a mark of one of the Emerson family of companies. All other marks are the property of their respective owners. © 2018 Emerson. All rights reserved.



Rosemount