



EE060 probes are the ideal solution for cost-effective, highly accurate and reliable measurement of relative humidity (RH) and temperature (T).

Excellent protection against external influences is ensured by the combination of completely encapsulated electronics and the long-term stable HCT01 sensing element with E+E proprietary protective coating. EE060 is available with an integrated cable or a threaded connector, with wide temperature and supply voltage ranges and dual 0 - 1 V, 0 - 5 V or 0 - 10 V analogue outputs, for humidity and temperature.


The result of the wide temperature range and the flexible supply voltage in combination with the excellent long-term stability is a versatile applicable probe.

Protective Sensor Coating

The E+E proprietary sensor coating is a protective layer applied to the active surface of the HCT01 sensing element. The coating substantially extends the life-time and the measurement performance of the E+E sensor in corrosive environment. Additionally, it improves the sensor's long term stability in dusty, dirty or oily applications by preventing stray impedances caused by deposits on the active sensor surface.

Humidity / Temperature Probe with Voltage Output





Features

Typical Applications

Stables, incubators, hatchers Green houses Humidifiers and dehumidifiers Monitoring of storage rooms HVAC applications Excellent price/performance ratio Very good long term stability Easy installation Well protected against dust and dirt

Technical Data

Measurands

Relative	humidity
----------	----------

0100 % RH	
0 - 10 V (-1.0 mA < I⊾ < 1.0 mA)	
0 - 5 V (-0.2 mA < I _L < 0.2 mA)	
0 - 1 V (-0.1 mA < I < 0.1 mA)	
± 2.5 % RH	
0 - 10 V (-1.0 mA < I⊾ < 1.0 mA)	
0 - 5 V (-0.5 mA < I _L < 0.5 mA)	
0 - 1 V (-0.1 mA < I _L < 0.1 mA)	
± 0.3 °C (± 0.5 °F)	

1) Traceable to international standards, administrated by NIST, PTB, BEV,...

The accuracy statement includes the uncertainty of the factory calibration with an enhancement factor k=2 (2-times standard deviation).

The accuracy was calculated in accordance with EA-4/02 and with regard to GUM (Guide to the Expression of Uncertainty in Measurement).



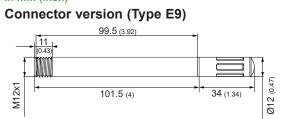


General


lor al		
Supply voltage	A1: 3.6 - 30 V DC / A2: 10 - 30 V DC / A3: 15 - 30 V D	С
Current consumption, typ.	1.5 mA	
Electrical connection Cable PVC (Ø 4.3 mm (0.17"), 4 x 0.25 mm ²)		
	Connector plug M12 x 1 (4 poles)	
Enclosure material	Polycarbonate	
Protection class	IP65	
Electromagnetic compatibility ²⁾	EN 61326-1	()
	EN 61326-2-3	
Working temperature range	-40+80 °C (-40176 °F)	
Storage temperature range	-40+80 °C (-40176 °F)	

2) Analogue output 0 - 1 V is not protected against surge!

Dimensions Values in mm (inch)



Cable version (Type E8)



Ordering Guide

			EEC	60-
	Model	Humidity and temperature	nperature M1	
c	Output	0 - 1 V	A1	
re Configuration		0 - 5 V	A2	
		0 - 10 V	А3	
	Filter	Membrane	no code	
		Metal grid	F3	
	Electrical connection	Cable	E8	
Ma		M12 connector, 4 pole		E9
Hardwar	Cable length	0.5 m (1.6 ft)	KL50	
Ξ		1.5 m (4.9 ft)	KL150	
		3 m (9.8 ft)	KL300	
T Scale	T scale low	-40 °C	no code	
		60 °C	no code	
		80 °C	SBH80	

Order Example_

EE060-M1A3E8KL50		EE060-M1A1F3E9SBH80	
Model:	Humidity and temperature	Model:	Humidity and temperature
Output:	0 - 10 V	Output:	0 - 1 V
Filter:	Membrane	Filter:	Metal grid
Electrical connection:	Cable	Electrical connection:	M12 plug, 4 pole
Cable length:	0.5 m (1.6 ft)	Cable length:	None
T scale low	-40 °C (-40 °F)	T scale low	-40 °C (-40 °F)
T scale high	60 °C (140 °F)	T scale high	80 °C (176 °F)
Accessories			

(for further information, see data sheet "Accessories")Female connector 4 pole, M12x1, self assemblyHA010707Connecting cable 5 pole, M12x1 plug - socket 2 m (6.6 ft) / 5 m (16.4 ft) /10 m (32.8 ft)HA010816/HA010817/HA010818Connecting cable 5 pole, M12x1 socket - flying leads 1.5 m (4.9 ft) / 5 m (16.4 ft) / 10 m (32.8 ft)HA010819/HA010820/HA010821Plastic mounting flange Ø12 mm (0.47") blackHA010214Wall mounting clip Ø12 mm (0.47")HA010211Protection cap for Ø12 mm (0.47") probeHA010783Radiation shieldHA010502

EE060 v1.6 / Modification rights reserved

